




A lighting system with infinite interpretations, the LUNA is a synergy of color, shape, and refracted light. Inspired by a lunar halo, the modular light fixture grows in every direction as its assembly system stems horizontally or vertically, stacking color upon color of various blownglass shapes. The LUNA series is a glamorous reference to the moon's diffused light and soft glow. Allusive yet glamorous, the LUNA is a new tradition in glass-work and light form. Available in a variety of colors and shapes, LUNA is a highly customizable fixture.

All GABRIEL SCOTT pieces are handmade in Canada.








 $GABRIEL_{est 2012} SCOTT$ 



3/12









 $GABRIE_{est 2012} SCOTT$ 





 $GABRIE_{est 2012} SCOTT$ 





## LUNA Chandelier

7/12


## Spec sheet

Product name:	Luna Chandelier	HARDWARE:
Standard Leadtime:	12 - 14 Weeks	Satin Brass Satin Copper Satin Nickel Blackened Steel CANOPY:
Dimensions:	Tier 1: 47.39" x 9" x 9" + DROP 120.37cm x 23cm x 23cm + DROP	
	Tier 2: 58″ x 22″ x 18.5″ + DROP 146cm x 56cm x 47cm + DROP	Satin Brass Satin Copper Satin Nickel Blackened Steel Matte White
	Tier 3: 58″ x 27″ x 27″ + DROP 146cm x 68cm x 68cm + DROP	TUBE GLASS:
Light Source:	24V 6 Watt LED Bulb (included)	
Standard Cable Length:	96" Drop, adjustible upon installation (increased cable-lengths available upon request)	White
LED driver:	E96R24DC UVC24100TD	
Weight:	70 LBS (large) 31.75 KG	

Standard Finishes

GABRIEL <sup>cst 2012</sup> SCOTT





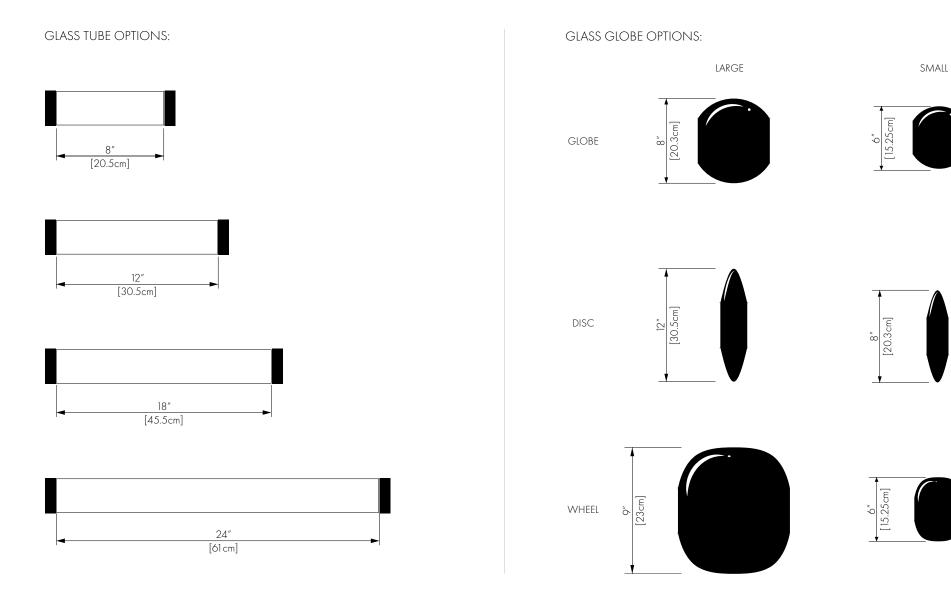
SMOKED BRONZE

SMOKED GRAY

GABRIEL (SCOTT) SMOKED AMETHYST

## LUNA Chandelier

9/12

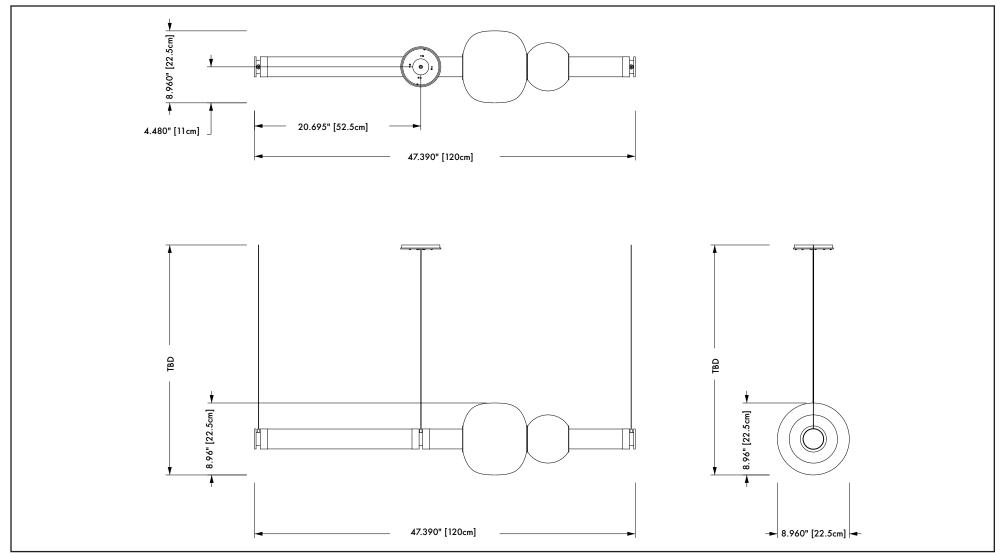


 $GABRIEL_{cst = 2012} SCOTT$ 

## LUNA Chandelier

10/12

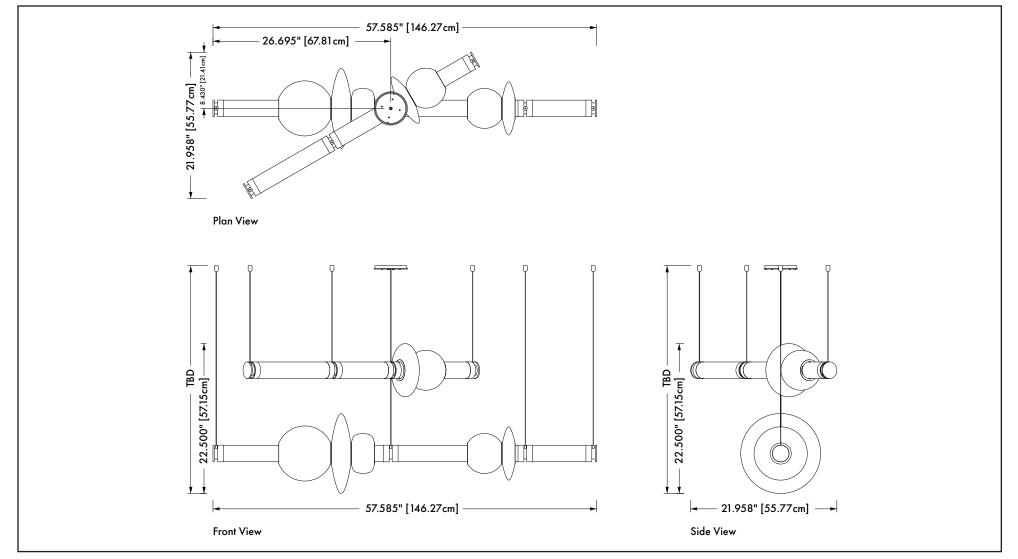
LUNA Chandelier Tier 1





11/12

LUNA Chandelier Tier 2

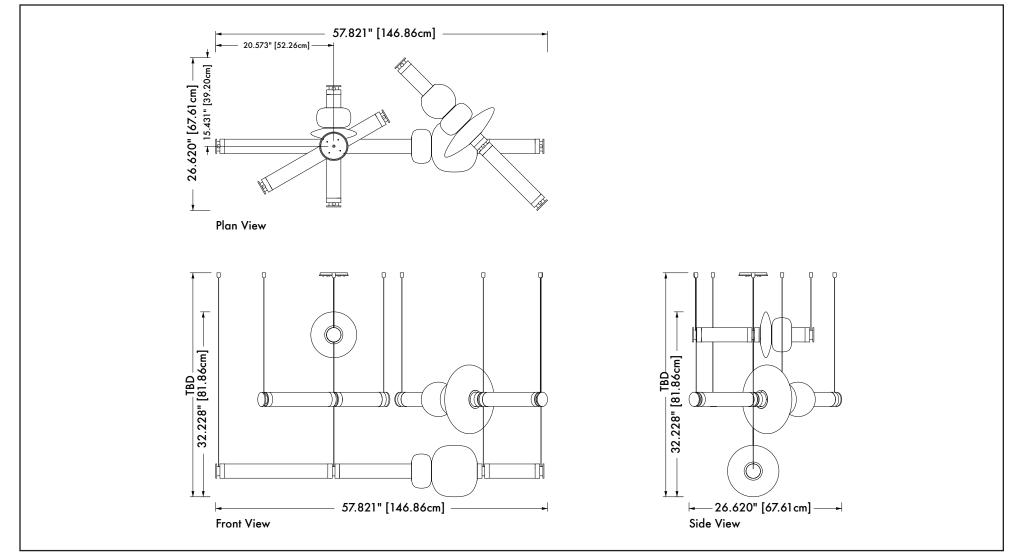


 $GABRIEL_{cst \ 2012} SCOTT$ 



12/12

LUNA Chandelier Tier 3



 $GABRIEL_{cst = 2012} SCOTT$